

BALAJI TELEFILMS LIMITED

An Update on Unaudited Financial Results for Quarter ended 30.06.2001



HIGHLIGHTS

- Achieved Sales Turnover of Rs. 236.58 millions in Q1 against Rs. 488.82 millions in last financial year
- Profit After Tax of Rs. 49.39 in Q1 against Rs. 43.55 millions in last financial year
- PBIDT Margin improved significantly to 30.93 % in Q1 against 17.25 % in last financial year
- PAT Margin more than doubled to 20.88 % in Q1 against 8.91% in last financial year
- Tax Provision as % of sales increased to 5.92% in Q1 against 2.86% in last financial year



HIGHLIGHTS (cont..)

- 27.5% growth in fresh programming over last year's average quarterly hours
- Share of Hindi Programming in terms of hours increased from 44.75% in last accounting year to 61.50% in Q1
- Share of Repeat / Dubbed Programming in terms of hours reduced from 15% in last accounting year to 6% in Q1
- Produced 394.50 hours of television software against 1237 hours in last financial year



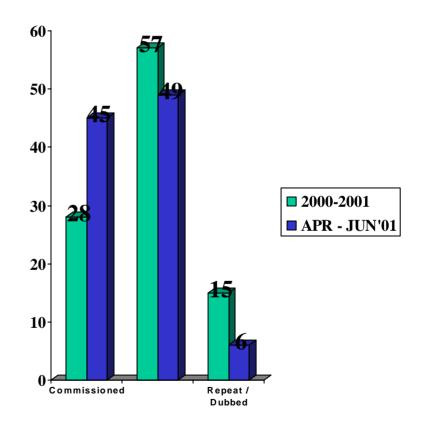
HIGHLIGHTS (cont..)

- Increase in volume & rates on Regional Programs
- Share of revenues from Regional Programs increase from 24% to 31%
- Share of revenues from DD Network reduced from 20% to 16%
- Launched three daily soaps on prime time
- Successfully renegotiated higher rates for Kyunki ... & Kahaani..... with Star India w.e.f. 3/7/2001



Programming Mix (Hours)

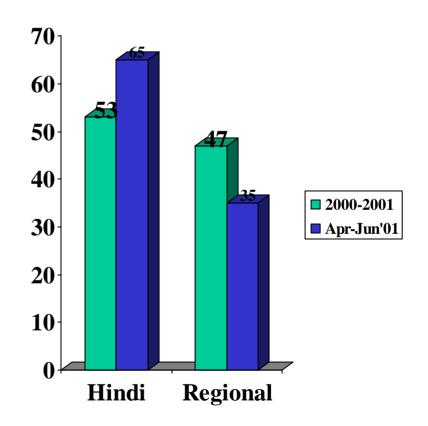
Programming 2001 Q1
Commissioned 402 187.5
Sponsored 835 207
Repeat / Dubbed 220 25





Hindi & Regional Programs (Hours)

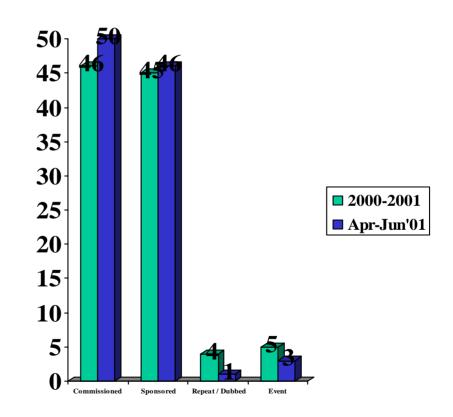
| Programming | <u>2001</u> | <u>Q1</u> |
|--------------------|-------------|-----------|
| Hindi | 652 | 258 |
| Regional | 585 | 136.5 |





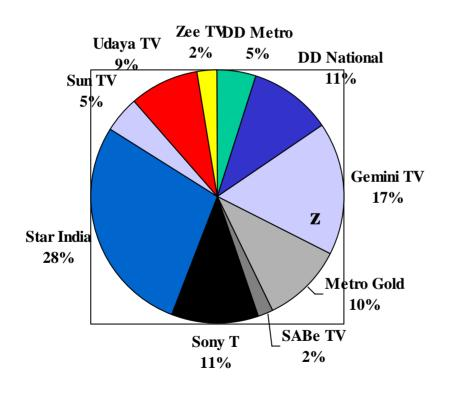
Revenue Mix (in millions)

| Programming | <u>2001</u> | <u>Q1</u> |
|--------------------|-------------|-----------|
| Commissioned | 227 | 118 |
| Sponsored | 218 | 109 |
| Repeat / Dubbed | 1 19 | 2 |
| Event | 25 | 8 |





Revenue Mix – Channelwise







Change in Programming in Q1

Fraguancy

Data

Socials want on air Channel

| | Seriais wellt oll all | <u>Chamier</u> | <u>Frequency</u> | Date |
|---|-----------------------|----------------|------------------|------------------------|
| | Kelunga Mamiyare | Sun TV | 5 Days | 23 rd April |
| | Kaahin Kissii Roz | Star India | 4 Days | 23 rd April |
| | Kkusum | Sony TV | 4 Days | 2 nd May |
| | | | | |
| • | Serials went off air | <u>Channel</u> | <u>Frequency</u> | <u>Date</u> |
| | Kanyadaan | Sony TV | 1 Day | 24 th April |
| | Kulavillakku | Sun TV | 5 Days | 20th April |
| | Pelli Kanuka | Gemini TV | 1 Day | 2 nd July |
| | Kuch Khona Hai. | DD National | 1 Day | 9th July |
| | Kaliren | DD Metro | 5 Days | 6 th July |



Likely Change in Programming

| • | Serials to go on air |
|---|----------------------|
| | Kasauti Zindagi Ki |
| | Kohi Apna Sa |
| | Kal |

Serials to go off air

Ghar Ek Mandir

| <u>Channel</u> |
|----------------|
| Star India |
| Zee TV |
| Sony TV |

Channel

Sony TV

| Frequency | Month |
|-----------|--------------|
| 5 Days | September |
| 5 Days | August |
| 4 Days | October |

Frequency

5 Days

| <u>Month</u> |
|--------------|
| September |

Month



17 Serials On Air – 60 Shows per week

| 17 Dellais Oli IIII OU Dillows per we | | | |
|---------------------------------------|--|----------------------------|-------------------------------------|
| Channel | Serial | Frequency in Week | TRPs (week ended 15/7) |
| Sponsored Serials | (25 Shows per week) | | |
| DD National | Kasamm | 5 Days * | 11.36 |
| Sun TV | Kelunga Mamiyare | 5 Days | 20.35 |
| Gemini TV | Pavitrabandham Kalisundhamra | 5 Days 5 Days | 18.48 12.77 |
| Udaya TV | Kavayanjali | 5 Days | 16.28 |
| Commssioned Seri | als (35 Shows per week) | • | |
| Star India | Kyunki Saas Bhi Kabhi Bahu Thi Kahaani Ghar Ghar Kii Kaahin Kissii Roz Kalash | 4 Days 4 Days 4 Days 1 Day | 14.17 12.52 4.85 5.57 |
| Sony TV | Kkusum Itihaas Ghar Ek Mandir | 4 Days 5 Days* 5 Days* | 4.541.78 |
| Zee TV | Koshish Ek Aasha | 1 Day | 5.22 |
| Metro Gold | Kabhi Souten Kabhi Saheli Kavita Kundali | 4 Days 1 Day 1 Day | 21.9 14.08 13.64 |
| SABe TV | Karam | 1 Day | |
| * - Afternoon Slots | | | |